

# W.S. Darley & Co. TRUSTED WORLDWIDE SINCE 1908

Pump Plant & Engineering 1051 Palmer Street Chippewa Falls, WI 54729 Phone 800-634-7812 Fax 715-726-2656

Pump Sales & Corporate 325 Spring Lake Dr. Itasca, IL 60143-2072 Phone (708) 345-8050 Fax (708) 345-8993

Date:	Bill To:
P.O. No.:	
Customer No.:	
Desired Delivery Date:	
End Customer:	
Customer Contact:	
Tel No.:	
Fax No.:	
Email	

### PUMP ORDER FORM HE PUMP

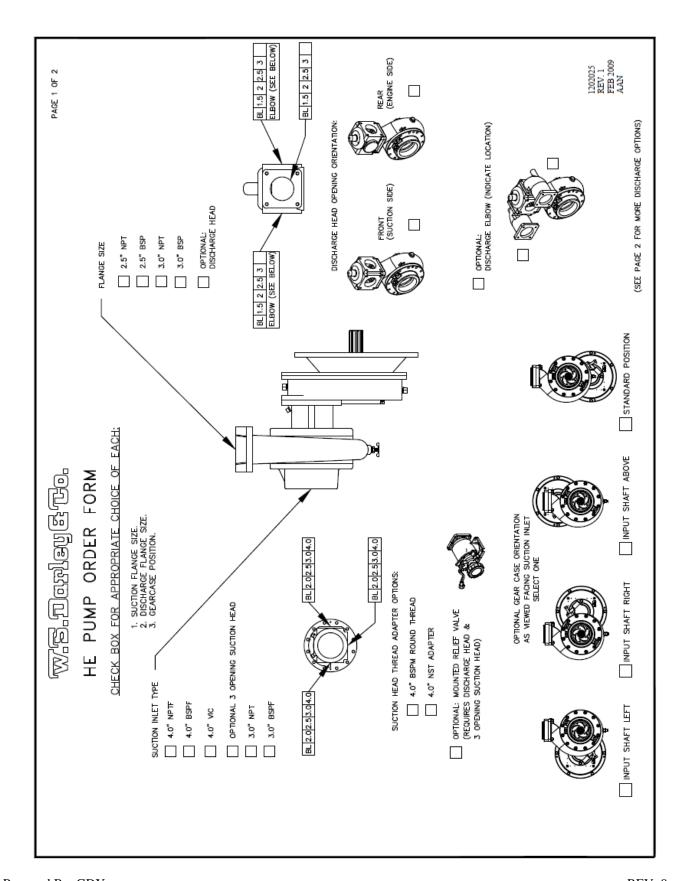
Please review the order form before starting. If any challenges arise, please call our Customer Service Department at (800) 634-7812 for assistance. We will be glad to help. Please fill in the information **completely.** 

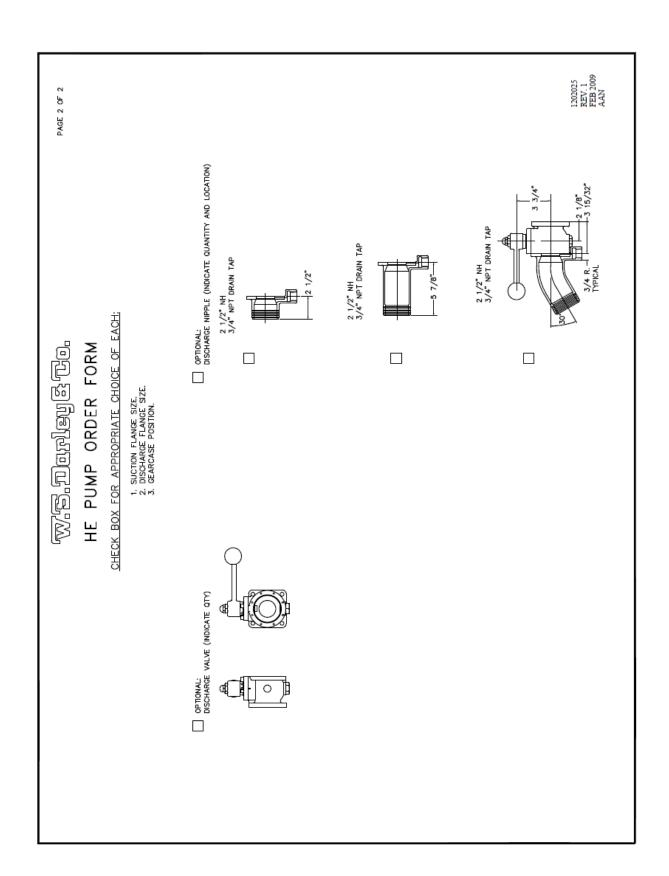
GPM	250 1000	<ul><li>☐ 350</li><li>☐ 1300</li></ul>	<ul><li>□ 500</li><li>□ 2000</li></ul>
ity) city)	-		
IP/ENGI	NE INFORM	IATION	
-	Color:		
			FT.
_			
nd housin	0	-	olete form 1206001 and
NFPA	. 1901 Fire Pu	1	
	LPM  Ig is requesty)  IP/ENGI  IP/ENGI  Ind housing the Darley experience of the property of t	LPM 1000  Ing is required, please lity)  Eity)  EIP/ENGINE INFORM  Color:  Altitude:  Altitude:  TOATING PUMP RATING  NFPA 1901 Fire Pu	LPM 1000 1300  Ing is required, please indicate your lity)  Eity)  EP/ENGINE INFORMATION  Color:  Altitude:  Ind housing are not SAE standard, compute Darley engineering with information


Prepared By: GDY Approved By: LJN, SJL

Rev Date: 2/2/2016

#### (Options, Fill in choices) Primary water type: Fresh water Salt water Cast Iron Pump material: Bronze (Recommended for salt water) **Packing** Mechanical Seal Seal type: 12V None **Electric Primer:** 24V Fluid-less Primer type: Fluid NST Suction Nipples, Screens, and Caps 3" (HE 350) 4" (HE 500) Discharge Valves: (shipped loose) 2-1/2" NH 30° Down Nipple 2-1/2" NH Straight Nipple **Suction Valves:** (shipped loose) 2-1/2" NH Female 2-1/2" NH Female "Full Flow" 3/4" Valve Drains (available on suction or discharge valves) Pressure Relief Valve with Remote Control and Pilot Light (Shipped loose) Master Drain Valve (8 openings) **Isolated Ports Multiple Drain (6 openings) Remote Packing Adjustment Cable** 2" Tubular Drive Shaft and 2 Universal Joints







# Crating options/Instructions

Standard Box
Wood Crate, Bark Free
☐ Heat Treated Skid (Export)
Oversized Domestic Skid and Box (38x44)
Oversized Export Skid and Box (38x44)
Oversized Heat Treated Skid (Export 38x44)
Special Crating Instructions:

Prepared By: GDY Approved By: LJN, SJL

Rev Date: 2/2/2016

## **Additional Comments or Special Instructions**

☐ BSP threads instead of NPT		

Prepared By: GDY Approved By: LJN, SJL

Rev Date: 2/2/2016